FIREWORK LED DIGITAL STAR LIGHTING





INSTALLATION IS SIMPLE AND EASY!

- Position template to your chosen surface and drill the firework burst pattern.
- 2 Insert the fibers into the holes and glue into place.
- 3 Screw the pre-made fiber head into the Firework module then turn it ON!

You can trim the fibers flush after your final coat of paint. Intervals of your desired effect can be adjusted through DIP switches on the back of the Firework module.

KIT INCLUDES:



STAR KIT MODULE



8 FT. FIBER OPTIC TAIL



12 VOLT POWER SUPPLY



DRILL BITS (12 PK)
(DREMEL® RECOMMENDED)
OPTIONAL



FIBER GLUE



2FT. X 2FT. TEMPLATE (SPECIFIED KITS ONLY) AVAILABLE ONLINE

Epic Sky Technology



SPECIFICATION FIREWORK BURST

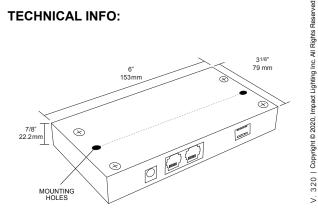
The TWILIGHT FIREWORK BURST KIT is our most

exciting new kit for visual drama. Featuring a colorful lighting burst effect with random colors. Make every

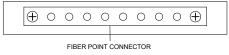


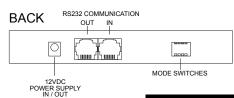
night like the fourth of July! This kit is designed to be a star kit or a custom effect kit.

TECHNICAL INFO:




FRONT





STAR BURST



KEY FEATURES:

12 VOLT POWER SUPPLY

- 12 VDC Power Supply
- 256 Fiber Stars w/ 8ft. long fibers
- Multiple Color Programs
- RS232 Serial Controllable
- Remote Momentary Switch Ready (Switch Sold Separately)

FIBER GLUE

- Stand Alone Mode Dip Switch Program
- Optional WiFi w/ Phone/Tablet App. Control

BENEFITS:

- **Digital Electronics**
- Compact Design
- Quiet Operation (no fan)
- No Moving Parts!
- Long Life LED's
- Low Wattage





2ft. X 2ft. FIREWORK BURST TEMPLATE*

ORDERING

MODEL

RGB Star Kit 256 Fiber Stars 8ft. Fiber Cable Multiple Color Programs 12 Volt Power Supply

TL-FBK

OPTIONS

DB - Drill Bits (12 pack) FG - Fiber Glue

ACCESSORIES

ADV - RS232 Controller EWF - WiFi Interface

RMS - Remote Momentary Switch

Epic Sky Technology
A Division on Impact Lighting Inc.